



February 27, 2018

# **KEI Industries (KEIIND)**

₹ 385

# Capacity addition to drive future growth...

We recently met the management of KEI Industries (KIL) to understand the business model and outlook, going forward. KIL is one of the largest industrial cable manufacturers in India with institutional, dealer and export sales contribution of 55%, 31% and 14%, respectively, in FY17. Being largely in the B2B category, the product profile includes extra high voltage (EHV) cable, high and medium (HV/MV) voltage cables, low tension (LT) cables, speciality cables, winding/flexible and house wires and stainless steel wires, etc. Major clientele includes private & public discoms and companies from capital goods, refinery, energy, industrials, etc. KIL has gradually increased its focus on higher margin businesses with dealer based and export sales. The company has been actively adding dealers across India for its LT and house wire products. In the last four years, KIL's advertisement & selling expenses have doubled while its dealer count has increased three-fold to ~1200. Further, KIL plans to increase its retail sales contribution by 10 percentage points to 40% by FY19E. Besides, KIL exports (contributes ~14% in topline) high end cables to ~45 countries with a large major presence in Middle East & South Africa. The company reported revenue, earnings CAGR of  $\sim$ 9%, 32% in FY12-17, respectively, led by expansion in EBITDA margin by ~160 bps to 10.3% in FY17. A strong operating performance led to an improvement in D/E to 1.5x in FY17 (Vs 2.2x during FY12) and return ratios (RoCE and RoE of ~21%).

#### Focus on increasing presence in higher margin products

KIL has started manufacturing 400 KV EHV cables with the technical collaboration of Switzerland based Brugg Kabel AG. At present, ~50% of total domestic requirements of EHV cable have been served through imports from Mexico, Thailand and South Korea. Moving up the value chain would not only help the company strengthen its presence in the institutional product categories. It will also help the company improve its overall EBITDA margin.

## Improvement in working capital through change in sales mix

KIL has been focusing on increasing the sales contribution from dealer based sales (largely LT and house wiring cables) to 40% by FY19 from 30% in FY17. The dealer based segment is relatively less working capital intensive and command EBITDA margin of ~11%. We believe a change in sales mix (rising contribution of retail products) would benefit the company in the long run in terms of higher profitability and an efficient working capital management. Further, low capital requirement (till FY20E) would also aid in better return ratio, going forward.

Exhibit 1: Financial Performance							
	FY12	FY13	FY14	FY15	FY16	FY17	
Net Sales (₹ crore)	1722.3	1658.4	1618.9	2031.0	2325.6	2669.1	
EBITDA margin (%)	8.7	10.3	9.5	9.5	10.4	10.3	
EBIT (₹ crore)	132.2	152.4	133.4	173.3	222.3	256.7	
EBIT margin(%)	7.7	9.2	8.2	8.5	9.6	9.6	
PBT (₹ crore)	36.0	43.1	21.8	52.9	95.3	133.8	
PAT (₹ crore)	24.3	26.3	11.6	34.2	62.2	98.6	
D/E (x)	2.2	1.9	1.9	1.5	1.4	1.5	
RoCE (%)	18.5	20.8	17.0	22.8	25.6	21.5	
RoE (%)	10.7	10.3	4.2	11.8	17.0	20.8	

Source: Company, ICICIdirect.com Research

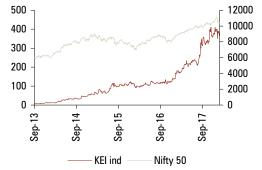
# Rating matrix Rating : Unrated Target : NA Target Period : NA Potential Upside : NA

Key Financials				
(₹ Crore)	FY14	FY15	FY16	FY17
Net Sales	1,618.9	2,031.0	2,325.6	2,669.1
EBITDA	153.0	192.9	242.3	274.3
Net Profit	11.5	35.9	62.2	98.6
EPS (₹)	1.6	4.6	8.1	12.7

Valuation Summary								
	FY14	FY15	FY16	FY17				
P/E	247.1	82.9	47.8	30.4				
EV / EBITDA	22.9	17.9	14.4	13.4				
P/BV	11.0	9.9	8.2	6.3				
RoNW (%)	4.2	11.8	17.0	20.8				
RoCE (%)	17.0	22.8	25.6	21.5				

Stock Data	
Particular	Amount
Market Capitalization (₹ crore)	2995.3
Total Debt (FY17) (₹ crore)	713.1
Cash (FY17) (₹ crore)	37.0
EV (₹ crore)	3671.4
52 week H/L (₹)	424 / 167
Equity capital (₹ crore)	15.6
Face value	2

# Price movement



#### **Research Analyst**

Sanjay Manyal

sanjay.manyal@icicisecurities.com

Hitesh Taunk

hitesh.taunk@icicisecurities.com



#### Other management meet highlights

- ➤ The company's manufacturing plants are at Bhiwadi (Rajasthan), Chopanki (Rajasthan) and Silvassa (Maharashtra). During 9MFY18, capacity utilisation was 87% in the cable division, house/flexible wiring 61% and stainless steel wire division ~90%
- The company's wide product range includes EHV up to and including 400 KV, high & medium voltage cables, low tension cables, control and instrumentation cables, speciality cables, rubber cables, winding/flexible/house wires, submersible cables, OVC/poly wrapped winding wires, stainless steel wires and engineering, procurement and construction (EPC)
- ➢ KIL entered into a technical collaboration Brugg Kabel, AG Switzerland in 2010 to manufacture EHV from 66 KV to 220 KV. During FY17, the company moved up the value chain by starting manufacturing of 400 KV EHV cable, which commands EBITDA margin of ~15% (vs. other B2B category EBITDA margin of ~9%). The company has set a target to triple the revenue from EHV cable within a span of two years
- ➤ All products have been further categorised into institutional sales (~55%), dealer based sales (~30%) and EPC based sales (~14%)
- Entered the EPC business during FY12 in collaboration with Woosun Electric Co, Korea for power projects and Cobra Engineer Spain for substation execution. The revenue has grown at a CAGR of 39% by FY17. The scope of work includes power transmission projects of 66 KV to 400 KV substations on a turnkey basis, EPC of EHV and HV cables systems, electrical balance of plant system for power plant and electrical industrial projects
- ➤ The current order book at ₹ 2347 crore includes cable ₹ 730 crore, EPC ₹ 1428 crore and substation ₹ 189 crore
- ➤ Under the export segment, the company's order book is at ₹ 173 crore. KIL has a presence in over 45 countries across the globe with a focus on the oil & gas and utilities segment. Over the years, the company has strengthened its prequalification parameters and achieved approval for large projects with local companies in the Middle East and South Africa. Recently, KIL opened new offices in Singapore, Nigeria and Kazakhstan
- The company is aiming at a volume CAGR of ~15-16% for the next two years, with further expansion in EBITDA margin by ~100 bps from FY17 level. The company's advertisement and promotional expenses are expected to remain in the range of ~₹ 14-15 crore annually

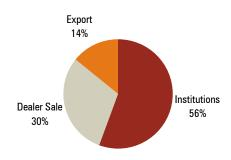
Exhibit 2: Install capacity						
Product	Units	FY16	FY17			
EHV Cables	Kms	700	900			
HT Cables	Kms	5700	7500			
LT Cables	Kms	76700	84000			
Rubber Cables	Kms		3600			
Winding, Flexible & House wires	Kms	3.75	677000			
Stainless steel wire	MT	4800	6000			

Source: Company, ICICIdirect.com Research



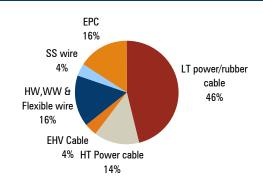
# **Financials**

## Exhibit 3: Segment wise sales mix



Source: Company, ICICIdirect.com Research

# Exhibit 4: Product wise sales mix



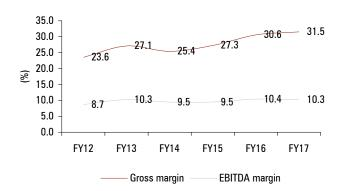
Source: Company, ICICIdirect.com Research

Exhibit 5: Sales break-up							
Segment wise sales breakup	FY12	FY13	FY14	FY15	FY16	FY17	CAGR FY12-17
Institution (domestic)	1211.2	1091.5	889.5	1248.3	1413.8	1480.7	4.1
Dealers	386.1	469.7	531.9	635.2	720.8	813.0	16.1
Exports	125.0	97.2	197.5	147.4	191.0	375.3	24.6
Total Net sales	1722.3	1658.4	1618.9	2031.0	2325.6	2669.1	9.2

Product wise sales break-up							
LT power/rubber cable	971.8	907.6	904.8	987.6	963.5	1229.3	4.8
HT Power cable	242.1	258.3	251.6	330.0	435.1	380.3	9.5
EHV Cable	143.1	39.4	23.8	58.6	133.4	103.3	-6.3
HW,WW & Flexible wire	189.2	239.0	276.4	333.4	377.4	431.6	17.9
SS wire	95.2	77.1	93.8	104.8	93.1	103.9	1.8
EPC	80.8	136.9	68.7	216.7	323.1	420.7	39.1
Grand total	1722.3	1658.4	1618.9	2031.0	2325.6	2669.1	9.2

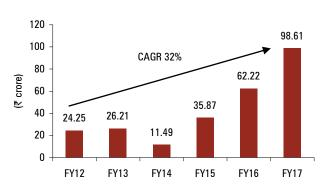
Source: Company, ICICIdirect.com Research

## Exhibit 6: Gross and EBITDA margin trend



Source: Company, ICICIdirect.com Research

# Exhibit 7: Strong PAT CAGR of 32% in FY12-17



Source: Company, ICICIdirect.com Research



#### Exhibit 8: Debt/equity trend



Source: Company, ICICIdirect.com Research

#### Exhibit 10: Gross asset turnover



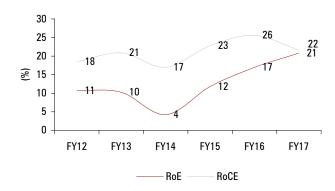
Source: Company, ICICIdirect.com, Research

## Exhibit 9: Working capital as percentage of sales trend



Source: Company, ICICIdirect.com Research

#### Exhibit 11: Return ratios



Source: Company, ICICIdirect.com, Research



# RATING RATIONALE

ICICIdirect.com endeavours to provide objective opinions and recommendations. ICICIdirect.com assigns ratings to its stocks according to their notional target price vs. current market price and then categorises them as Strong Buy, Buy, Hold and Sell. The performance horizon is two years unless specified and the notional target price is defined as the analysts' valuation for a stock.

Strong Buy: >15%/20% for large caps/midcaps, respectively, with high conviction;

Buy: >10%/15% for large caps/midcaps, respectively;

Hold: Up to  $\pm$ -10%; Sell: -10% or more;



Pankaj Pandey

Head - Research

pankaj.pandey@icicisecurities.com

ICICIdirect.com Research Desk, ICICI Securities Limited, 1st Floor, Akruti Trade Centre, Road No. 7, MIDC, Andheri (East) Mumbai – 400 093

research@icicidirect.com



#### ANALYST CERTIFICATION

We /l, Sanjay Manyal, MBA (Finance) and Hitesh Taunk, MBA (Finance) Research Analysts, authors and the names subscribed to this report, hereby certify that all of the views expressed in this research report accurately reflect our views about the subject issuer(s) or securities. We also certify that no part of our compensation was, is, or will be directly or indirectly related to the specific recommendation(s) or view(s) in this report.

#### Terms & conditions and other disclosures:

ICICI Securities Limited (ICICI Securities) is a full-service, integrated investment banking and is, inter alia, engaged in the business of stock brokering and distribution of financial products. ICICI Securities Limited is a Sebi registered Research Analyst with Sebi Registration Number – INH00000990. ICICI Securities is a wholly-owned subsidiary of ICICI Bank which is India's largest private sector bank and has its various subsidiaries engaged in businesses of housing finance, asset management, life insurance, general insurance, venture capital fund management, etc. ("associates"), the details in respect of which are available on www.icicibank.com.

ICICI Securities is one of the leading merchant bankers/ underwriters of securities and participate in virtually all securities trading markets in India. We and our associates might have investment banking and other business relationship with a significant percentage of companies covered by our Investment Research Department. ICICI Securities generally prohibits its analysts, persons reporting to analysts and their relatives from maintaining a financial interest in the securities or derivatives of any companies that the analysts cover.

The information and opinions in this report have been prepared by ICICI Securities and are subject to change without any notice. The report and information contained herein is strictly confidential and meant solely for the selected recipient and may not be altered in any way, transmitted to, copied or distributed, in part or in whole, to any other person or to the media or reproduced in any form, without prior written consent of ICICI Securities. While we would endeavour to update the information herein on a reasonable basis, ICICI Securities is under no obligation to update or keep the information current. Also, there may be regulatory, compliance or other reasons that may prevent ICICI Securities from doing so. Non-rated securities indicate that rating on a particular security has been suspended temporarily and such suspension is in compliance with applicable regulations and/or ICICI Securities policies, in circumstances where ICICI Securities might be acting in an advisory capacity to this company, or in certain other circumstances.

This report is based on information obtained from public sources and sources believed to be reliable, but no independent verification has been made nor is its accuracy or completeness guaranteed. This report and information herein is solely for informational purpose and shall not be used or considered as an offer document or solicitation of offer to buy or sell or subscribe for securities or other financial.

instruments. Though disseminated to all the customers simultaneously, not all customers may receive this report at the same time. ICICI Securities will not treat recipients as customers by virtue of their receiving this report. Nothing in this report constitutes investment, legal, accounting and tax advice or a representation that any investment or strategy is suitable or appropriate to your specific circumstances. The securities discussed and opinions expressed in this report may not be suitable for all investors, who must make their own investment decisions, based on their own investment objectives, financial positions and needs of specific recipient. This may not be taken in substitution for the exercise of independent judgment by any recipient. The recipient should independently evaluate the investment risks. The value and return on investment may vary because of changes in interest rates, foreign exchange rates or any other reason. ICICI Securities accepts no liabilities whatsoever for any loss or damage of any kind arising out of the use of this report. Past performance is not necessarily a guide to future performance. Investors are advised to see Risk Disclosure Document to understand the risks associated before investing in the securities markets. Actual results may differ materially from those set forth in projections. Forward-looking statements are not predictions and may be subject to change without notice.

ICICI Securities or its associates might have managed or co-managed public offering of securities for the subject company or might have been mandated by the subject company for any other assignment in the past twelve months.

ICICI Securities or its associates might have received any compensation from the companies mentioned in the report during the period preceding twelve months from the date of this report for services in respect of managing or co-managing public offerings, corporate finance, investment banking or merchant banking, brokerage services or other advisory service in a merger or specific transaction.

ICICI Securities or its associates might have received any compensation for products or services other than investment banking or merchant banking or brokerage services from the companies mentioned in the report in the past twelve months.

ICICI Securities encourages independence in research report preparation and strives to minimize conflict in preparation of research report. ICICI Securities or its associates or its analysts did not receive any compensation or other benefits from the companies mentioned in the report or third party in connection with preparation of the research report. Accordingly, neither ICICI Securities nor Research Analysts and their relatives have any material conflict of interest at the time of publication of this report.

It is confirmed that Sanjay Manyal, MBA (Finance) and Hitesh Taunk, MBA (Finance) Research Analysts of this report have not received any compensation from the companies mentioned in the report in the preceding twelve months.

Compensation of our Research Analysts is not based on any specific merchant banking, investment banking or brokerage service transactions.

ICICI Securities or its subsidiaries collectively or Research Analysts or their relatives do not own 1% or more of the equity securities of the Company mentioned in the report as of the last day of the month preceding the publication of the research report.

Since associates of ICICI Securities are engaged in various financial service businesses, they might have financial interests or beneficial ownership in various companies including the subject company/companies mentioned in this report.

It is confirmed that Sanjay Manyal, MBA (Finance) and Hitesh Taunk, MBA (Finance) Research Analysts do not serve as an officer, director or employee of the companies mentioned in the report.

ICICI Securities may have issued other reports that are inconsistent with and reach different conclusion from the information presented in this report.

Neither the Research Analysts nor ICICI Securities have been engaged in market making activity for the companies mentioned in the report.

We submit that no material disciplinary action has been taken on ICICI Securities by any Regulatory Authority impacting Equity Research Analysis activities.

This report is not directed or intended for distribution to, or use by, any person or entity who is a citizen or resident of or located in any locality, state, country or other jurisdiction, where such distribution, publication, availability or use would be contrary to law, regulation or which would subject ICICI Securities and affiliates to any registration or licensing requirement within such jurisdiction. The securities described herein may or may or the eligible for sale in all jurisdictions or to certain category of investors. Persons in whose possession this document may come are required to inform themselves of and to observe such restriction.

ICICI Securities Ltd | Retail Equity Research